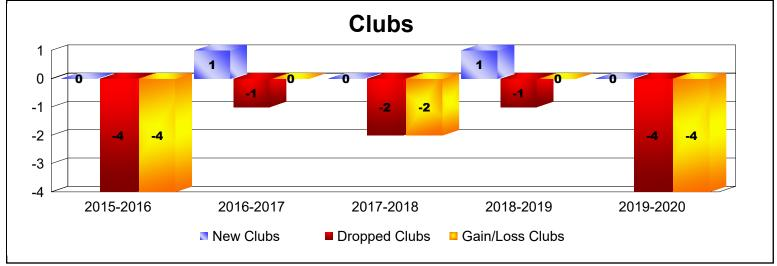
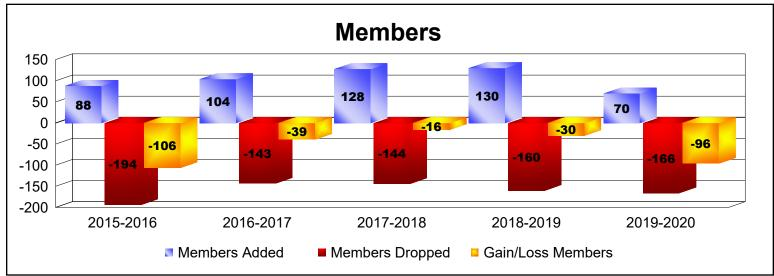
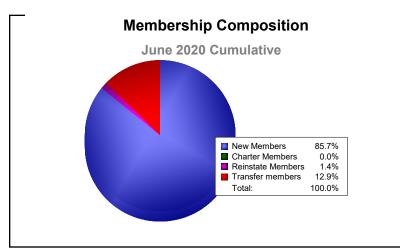
District 31 O

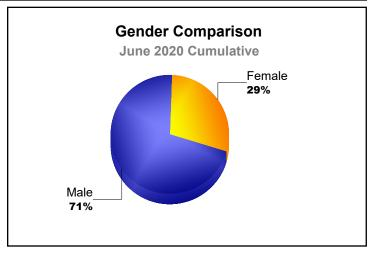
As of June 2020 Cumulative

Year	New Clubs	Dropped Clubs	Gain/ Loss Clubs	New Members	Charter Members	Reinstate Members	Transfer Members	Total Member Added	Total Members Dropped	Gain/ Loss Members
2015-2016	0	-4	-4	78	1	4	5	88	-194	-106
2016-2017	1	-1	0	68	20	1	15	104	-143	-39
2017-2018	0	-2	-2	109	3	4	12	128	-144	-16
2018-2019	1	-1	0	94	27	6	3	130	-160	-30
2019-2020	0	-4	-4	60	0	1	9	70	-166	-96
Average	0	-2	-2	82	10	3	9	104	-161	-57









MBR0065 Page 1 of 1 7/7/2020 3:43:18AM